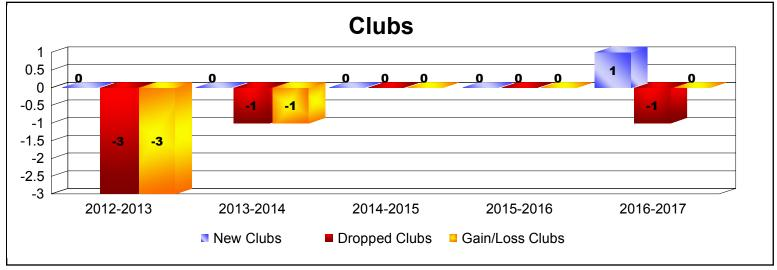
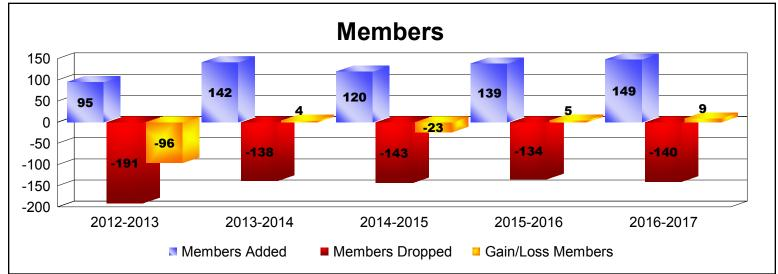
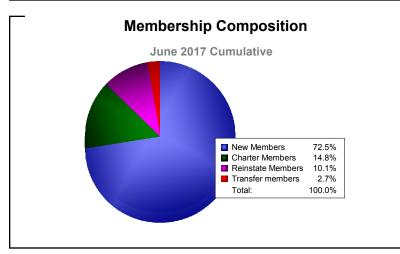
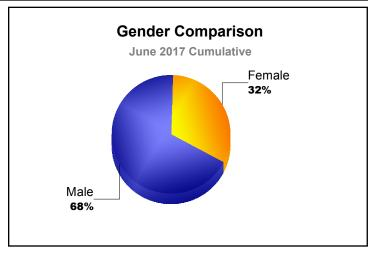
District 4 C1 As of June 2017 Cumulative

Year	New Clubs	Dropped Clubs	Gain/ Loss Clubs	New Members	Charter Members	Reinstate Members	Transfer Members	Total Member Added	Total Members Dropped	Gain/ Loss Members
2012-2013	0	-3	-3	79	3	9	4	95	-191	-96
2013-2014	0	-1	-1	117	5	11	9	142	-138	4
2014-2015	0	0	0	103	3	8	6	120	-143	-23
2015-2016	0	0	0	123	0	7	9	139	-134	5
2016-2017	1	-1	0	108	22	15	4	149	-140	9
Average	0	-1	-1	106	7	10	6	129	-149	-20









MBR0065 Page 1 of 1 7/21/2017 12:48:06PM